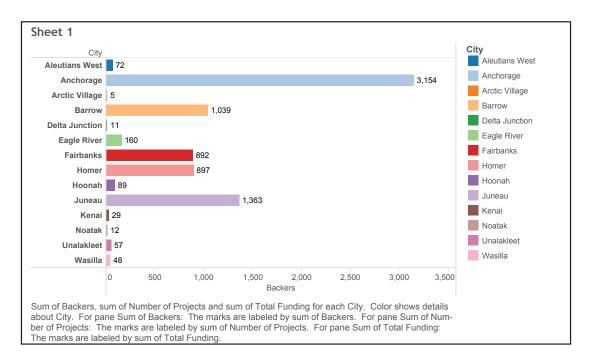
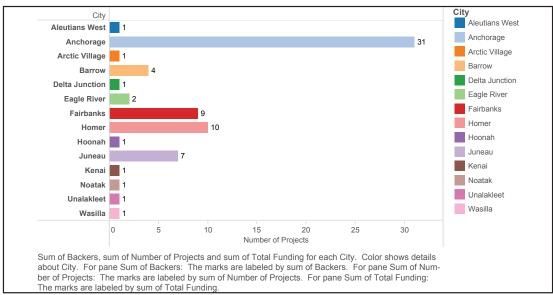
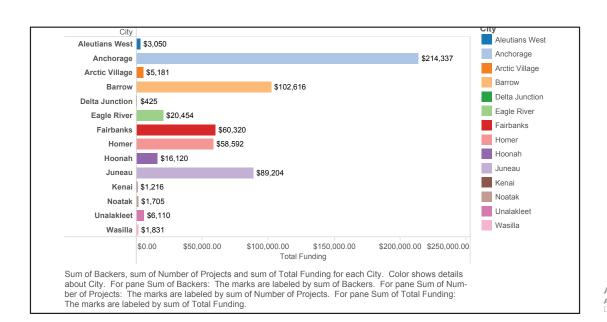
## Kickstarter project by City, Total Funding, Number of Projects, and Backers



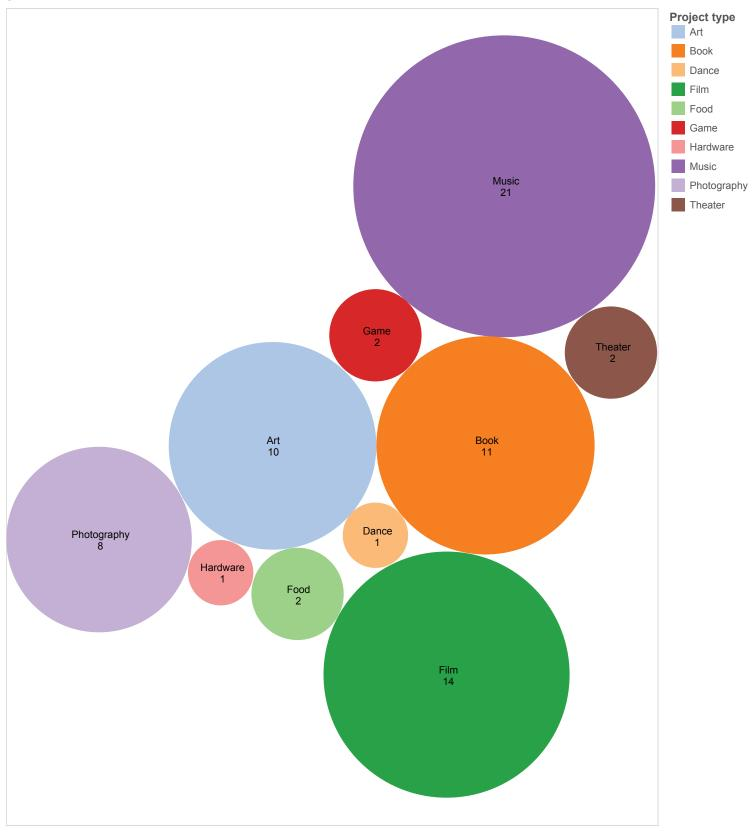






# Kickstart Project by Type, 2010-2013

Sheet 1

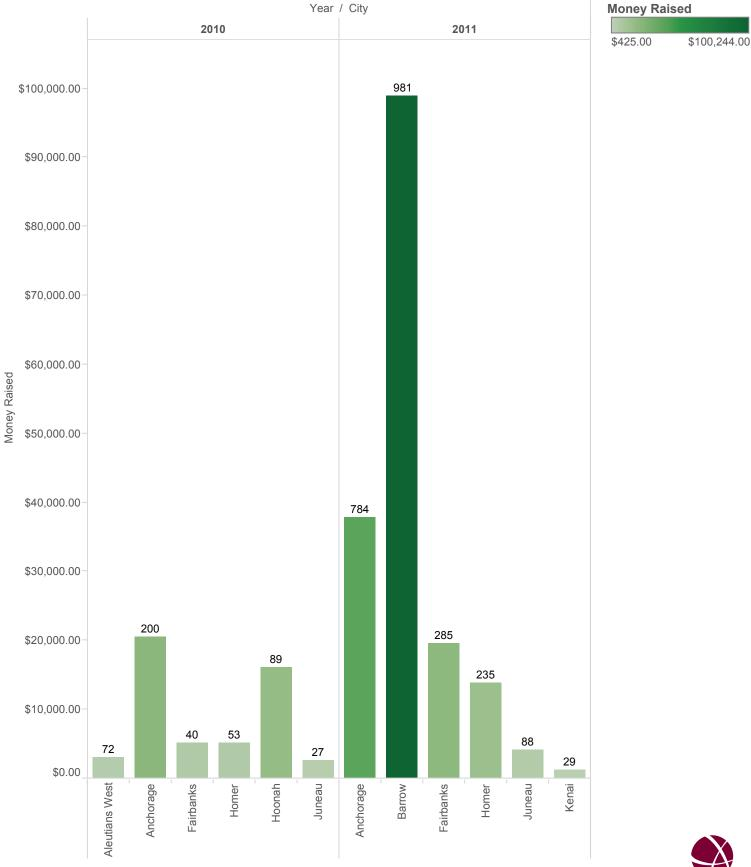


Project type and sum of Number of Projects. Color shows details about Project type. Size shows sum of Number of Projects. The marks are labeled by Project type and sum of Number of Projects. The view is filtered on Project type, which excludes Null.



# Bar Graph of money Raised and Number of Backers by City and Year

### Sheet 1

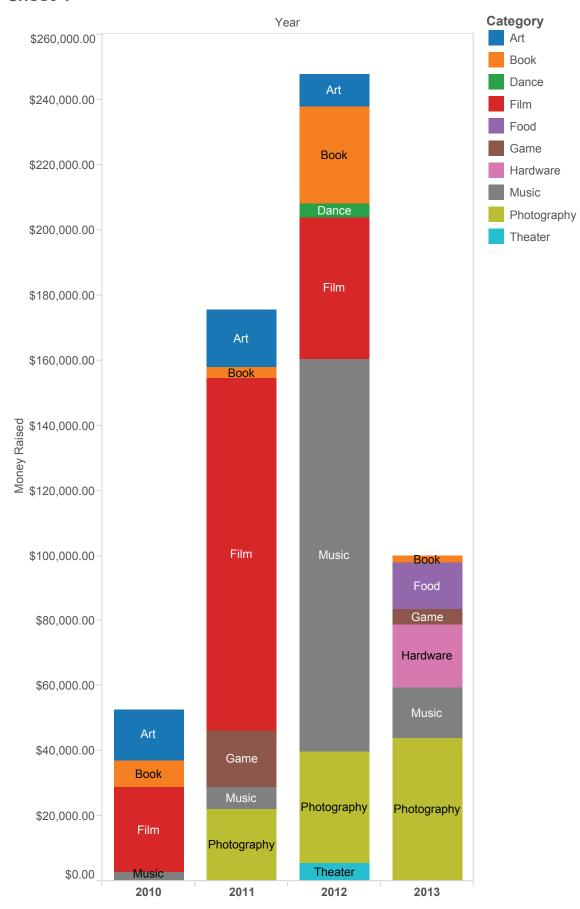


Sum of Money Raised for each City broken down by Year. Color shows sum of Money Raised. The marks are labeled by sum of Backers.



# Kickstarter Projects by Category and Year

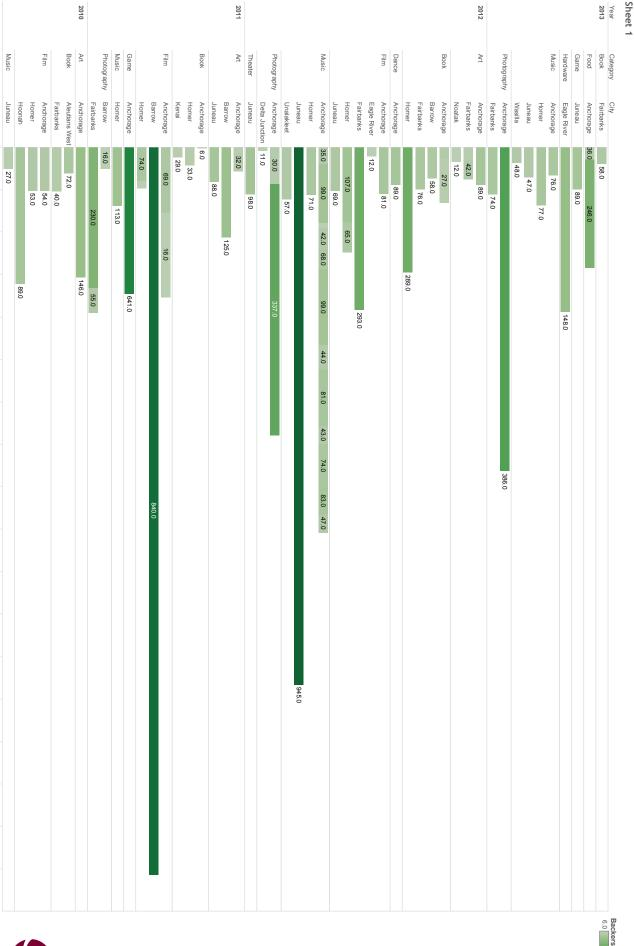
### Sheet 1





Sum of Money Raised for each Year. Color shows details about Category. The marks are labeled by Category.

# Graph of Projects by City/category/amount raised and backers by Year



Sum of Money Raised for each City broken down by Year and Category. Color shows sum of Backers. The marks are labeled by sum of Backers. Details are shown for Project. \$0.00 \$5,000.00 \$10,000.00 \$15,000.00 \$20,000.00 \$25,000.00 \$30,000.00 \$35,000.00 \$40,000.00 \$45,000.00 \$55,000.00 \$60,000.00 \$65,000.00 \$70,000.00 \$75,000.00 \$80,000.00 \$85,000.00 Money Raised







Foodstart helps restaurants and food trucks raise capital online in small amounts, say, \$50 or \$250. In exchange, backers receive great perks like food discounts, guaranteed tables, and behind the scenes tours -all redeemable with a physical card they receive in the mail.

Want to know more? Here are some of the other benefits of raising capital from the community...instead of your credit card.

